

ELSWORTHY ROAD, PRIMROSE HILL, NW3

ARLINGTON

A semi-detached period property of 4,856 sq ft/451sq m with a southeast facing garden of over 100 ft.

The house which benefits from gated off street parking backs directly onto Primrose Hill Park, a Royal Park of over 60 acres, affording a wonderful rear aspect.

Positioned at the Primrose Hill end of Elsworthy Road, this residence benefits from being a short stroll to the charming Primrose Hill Village, the vibrant Belsize Village, and the local shops and amenities on England's Lane. For additional shopping and dining options, St. John's Wood High Street is also nearby. Chalk Farm and Swiss Cottage, are both within comfortable walking distance, offering convenient transport links via the Northern and Jubilee Lines.

**GUIDE PRICE: £10,850,000** 

TENURE: Freehold EPC RATING: TBC

**COUNCIL TAX BAND: H** 

## ARLINGTON

RESIDENTIAL


8 Wellington Road, St. John's Wood, London NW8 9SP info@arlingtonresidential.com


+44 (0)20 7722 3322 arlingtonresidential.com











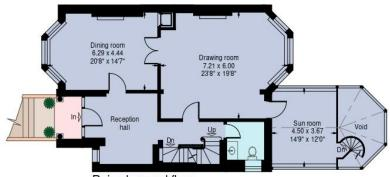


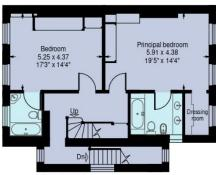
## Elsworthy Road, Primrose Hill, London NW3 Gross internal area (approx): 451.1 sq.m. (4856 sq.ft.)

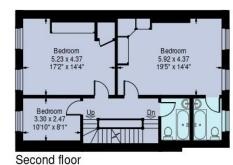
Gross internal area (approx):
45.1. sq.m. (4856 sq.ft.)
Not including yold or reduced height area below 1.5m Reduced height area - 15.2 sq.m. (168 sq.ft.)
For identification purposes only. Not to scale.
Proplant is 0





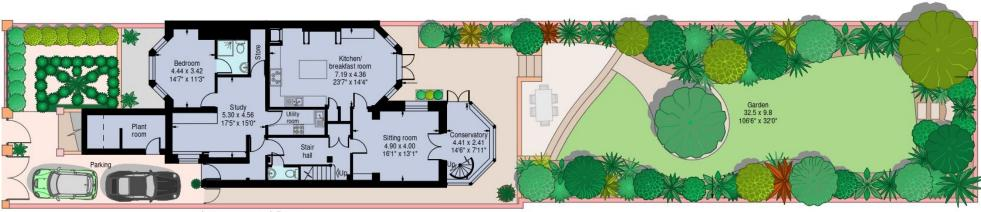






Raised ground floor

First floor



Lower ground floor